

Diploma &
Pre-Masters Student

Self-Enrolment Guide

UNSW College Building L5, 223 Anzac Pde Kensington NSW 2033



Section 1.
Diploma & Pre-Masters Student

Student Enrolment Guide



Diploma & Pre-Masters Student Enrolment Guide

This enrolment guide is only for Diploma and Pre-Masters students.

Basic Information

You must have activated your student zID before you try to enrol in your subjects.

Subject selection is for the upcoming term only.

International students must study at least 12 Units of Credit (UoC) to be classified as a full-time student.

Students are required to follow their Study Plan and choose the correct subjects according to their program (see below for your Study Plan).

Under *compassionate and compelling* circumstances, you may be eligible to enrol into a reduced study load. This means you are studying less subjects than your program Study Plan requires of you.

If you wish to apply for a reduced study load, please use the Reduced Study Load Form on the <u>Forms page</u> of the Current Students Website.

Diploma Students	Pre-Masters Students
Diploma students can only select a maximum of 19 Units of Credit (UoC) per term.	Pre-Masters students can only select a maximum of 18 Units of Credit (UoC) per term
If you are a Diploma student and need enrolment support, please email with your zID: diplomaenquiry@unswcollege.edu.au	If you are a Pre-Masters student and need support, please email with your zID: pre-mastersenquiry@unswcollege.edu.au

Diploma Students – Study Plan for <u>new</u> students commencing in their <u>first</u> term

Domestic students enrolled in the UNSW College Business Diploma Program are exempt from enrolling in Communication for Academic Literacy. For alternative subject options in your first term, please refer the Study Plan in the Diploma Student Handbook.

International students enrolled in the UNSW College Business Diploma Program with an English score of IELTS 7.0+ overall (all subscores 6.0) or equivalent, are exempt from enrolling in Communication for Academic Literacy. For alternative subject options in your first term, please refer the Study Plan in the Diploma Student Handbook.

All other UNSW College diploma students with an English score of IELTS 7.0+ overall (all subscores 6.0) or equivalent, will be pre-enrolled into Communication for Academic Literacy 4 (AELC1304).

All UNSW College Diploma students who do not meet the above English requirements or equivalent will be pre-enrolled into Communication for Academic Literacy 1 (AELC1301) in the first term and will be required to also complete Communication for Academic Literacy 2 (AELC1302) and Communication for Academic Literacy 3 (AELC1303) in following terms.

Program (UNSW Specialisation)	Subject 1	Subject 2	Subject 3
Diploma of Engineering (Aerospace, Mechanical & Manufacturing, Mechanical, Photovoltaics & Solar Energy, Renewable Energy, Computer, Chemical Product, Environmental, Petroleum, Civil, Mining, Surveying, Bioinformatics, Material Science & Eng, Geoenergy & Geo storage, Robotics & Mechatronic, Chemical)	MTHS1312/ MTHS1313*	PHSC1321	
Diploma of Engineering (Telecommunication Engineering, Electrical Engineering or Quantum Engineering)	MTHS1312/ MTHS1313*	PHSC1323	
Diploma of Engineering (Software)	MTHS1312/ MTHS1313*	CPTG1391	You will
Diploma of Science (Physical Science) Chemistry, Materials Science, Mathematics, Statistics, Physical Oceanography, Physics and Food Science)	MTHS1312/ MTHS1313*	PHSC1321	be pre- enrolled in either
Diploma of Science (Life Science) (Anatomy, Biology & Biodiversity, Genetics, Marine & Coastal Science, Microbiology, Molecular & Cell Biology, Pathology, Pharmacology, Physiology)	MTHS1312	BLSC1342	AELC1304 or AELC1301
Diploma of Computer Science (All UNSW Specialisations)	MTHS1312/ MTHS1313*	CPTG1391	
Diploma of Media and Communications (All UNSW Specialisations)	MEDA1301	MEDA1302	
Diploma of Architecture (All UNSW Specialisations)	ARCT1301	ARCT1302	
Diploma of Business (All UNSW Specialisations)	BMGT1300	BMGT1340	



Attention new STEM students (Science, Computer Science, Engineering)

You need to complete the **Skills Check** which is designed to help you decide which introductory Diploma mathematics course is most suitable for you.

The two options are:

- 1. Fundamentals of Mathematics B (MTHS1312)
- 2. Mathematics 1A (MTHS1313)

If you do not have the assumed knowledge for the higher-level Mathematics 1A course, you should enrol into the Fundamentals of Mathematics B course. A good foundation of mathematics will set you up for success and a better student experience in your Diploma. It will also provide you with the best opportunity to pass your courses and complete the program in the minimum amount of time.

Note that the mathematics course you select, will not change the length of your Diploma or Bachelor program, nor will it change the number of Units of Credit you require to complete these programs.

Put aside 2 hours to complete the Skills Check, even though you might only require 1 hour. Each student will have a different path and will receive a different number of questions, depending on their mathematics knowledge.

At the end of the Skills Check, you will receive a recommendation as to which mathematics course you should enrol into in your first Diploma term.

Note that:

- You may use any calculator you wish.
- Once you have answered a question, you CAN NOT go back to that question.
- Irrespective of the recommendation you receive at the end, you can always decide to enrol into Fundamentals of Mathematics B if you think that Mathematics 1A is too advanced for you.

For Term 2 2025, the Skills Check will open on Wednesday 16 April and close at 8am on Friday 9 May.

You can access it here.

The Skills Check pass key for Term 2 2025: 2025T2SKILLS

Please be aware that the enrolment deadline is Friday 16 May 2025, and there should be no course changes after this date.

Pre-Masters Students - Study Plan

Pre-Masters Students: Study Plan and Subject Requirements

To ensure you complete the prerequisite subjects for your UNSW Program/Specialisation, follow the Study Plan provided.

Students with an English score of IELTS 6.0 to 6.4 (or equivalent) will be pre-enrolled into Academic English for Higher Studies. Students in this category are eligible for 6 UoC (1 course) or advanced standing towards their UNSW Masters degree on successful completion of the Pre-Masters program.

Students with an English score of IELTS 6.5+ (or equivalent) should enrol into the elective subject according to their desired UNSW Specialisation, as detailed in the Study Plans below.

Important: Other Masters Degree specialisations

For Master of Engineering specialisations (Civil Engineering (8621), Environmental Engineering (8621) and Mining Engineering (8621)) and the Master of Engineering Science specialisation (Nuclear Engineering (8338)) students who successfully complete the Pre-Masters program will be admitted to the Masters degree but will not receive recognition of prior learning (advanced standing)

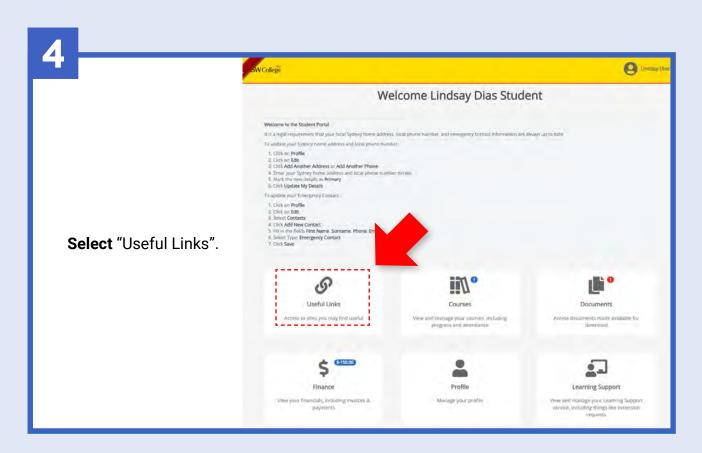
Program	Subjects	
Pre-Masters – Engineering (with Academic English for Higher Studies)	AELS1401, BMGT1402, ENGI1403, AELS1400	
Pre-Masters – Engineering (without Academic English for Higher Studies)		
Who wish to study the following UNSW Specialisations: Biomedical Engineering; Civil Engineering; Environmental Engineering; Geotechnical Engineering and Engineering Geology; Project Management; Structural Engineering; Transport Engineering; Water Engineering: Catchments to Coasts; Water, Wastewater and Waste Engineering	AELS140, BMGT1402, ENGI1403, CPTG1405 OR ENGI1406	
Pre-Masters - Engineering		
(without Academic English for Higher Studies)		
Who wish to study the following UNSW Specialisations:	AELS1401, BMGT1402,	
Mechanical Engineering; Renewable Energy; Telecommunications; Biomedical	ENGI1403, ENGI1406	
Engineering; Chemical Engineering; Electrical Engineering; Energy Systems;		
Systems and Control; Space Systems Engineering; Sustainable Systems; Food		
Process Engineering; Mechanical and Advanced; Manufacturing Engineering;		
Robotics; Photovoltaics and Solar; Renewable Energy; Telecommunications	151 04 404 BN 1074 400	
Pre-Masters - Information Technology	AELS1401, BMGT1402,	
(with Academic English for Higher Studies)	ENGI1403, AELS1400	
Pre-Masters - Information Technology	AELS1401, BMGT1402,	
(without Academic English for Higher Studies)	ENGI1403, CPTG1405	

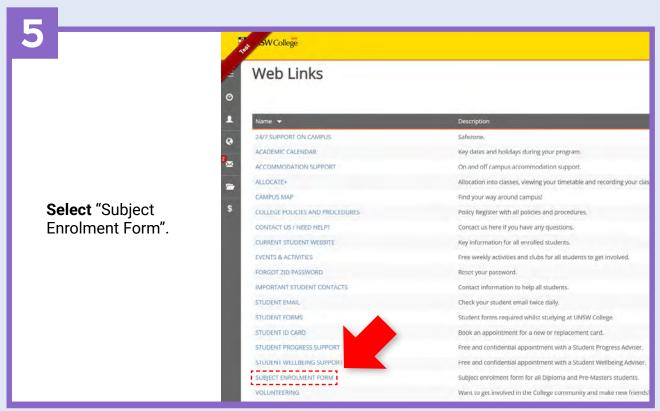
Enrol in Your Classes - Use this Guide











Select the correct subjects for your course by clicking the box next to the subjects.

Important: Follow your Study Plan to ensure you are choosing the correct subjects.



7

If you are returning to this form, subjects that are already selected means that you have already enroled into these subjects. If you unselect them, you will no longer be enroled in them.



8

To complete your subject enrolment you must agree to the terms and click submit.

By selecting this checkbox you acknowledge that these are the subjects you wish to study for this term, and that you will be financially liable for these enrolments.

SUBMIT

Red Error messages will only appear if you selected too many subjects or did not agree to the terms otherwise you will see a Success Message. This means you have completed your subject enrolment and can now build your class timetable.


If you need to change your class enrolment you can do so up until the Close Date (listed on the form).





10

Success! You have succesfully enroled in the selected subject(s)!



Next Steps: Build Your Timetable

Now that you have successfully enrolled in your classes, you will need to build your timetable. Please wait for 12 - 24 hours whilst your subject selection information is processed.

After 12 - 24 hours, you can build your timetable in Allocate+. Use Section 2 in the following pages to build your timetable.



Section 2.
Diploma & Pre-Masters Student

Build Your Timetable Guide



Build Your Class Timetable

This guide is for Diploma and Pre-Masters students only.

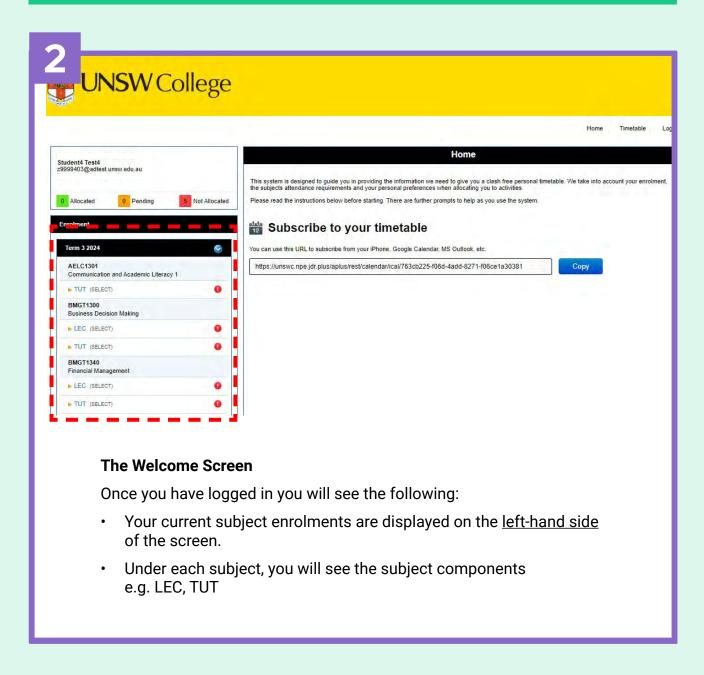
Follow these steps <u>after</u> you have completed and submitted your Enrolment Form.

If you have not completed your Enrolment Form, you will not be able to build a timetable yet.

Build Your Class Timetable - Use this Guide

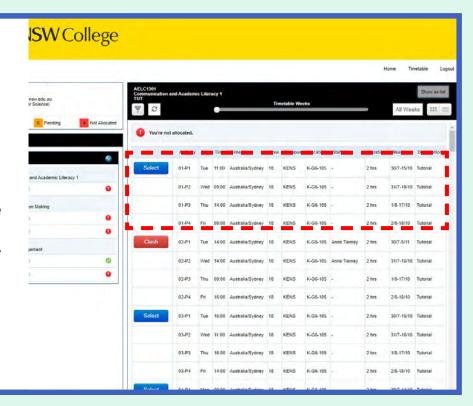
Step 1. Login to Allocate+
You may need to input your user name: ZID@ad.unsw.edu.au and ZID password.

LOGIN



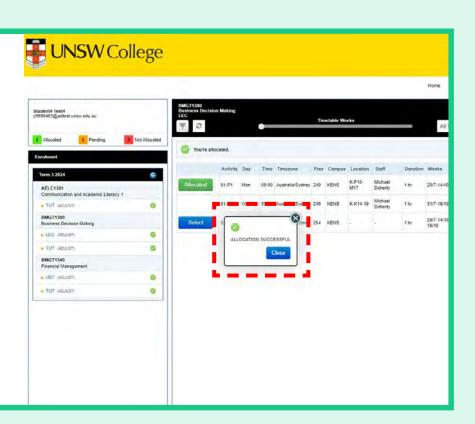
Your action is required:

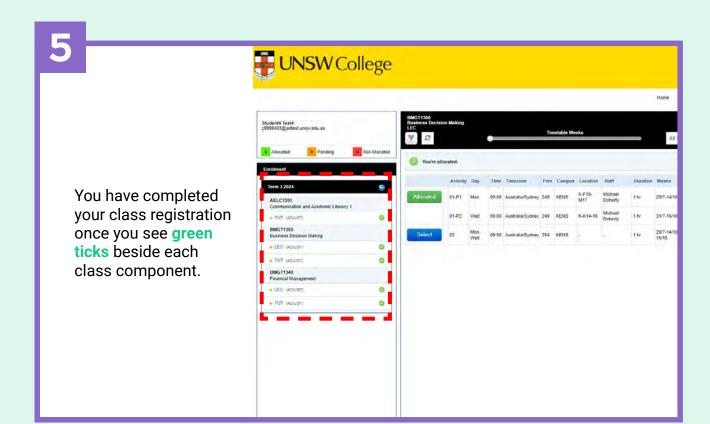
- You must click on each subject to see timetable options.
- You must choose classes with the option of 'Select'.
- You will not be able to select classes marked 'Clash'.

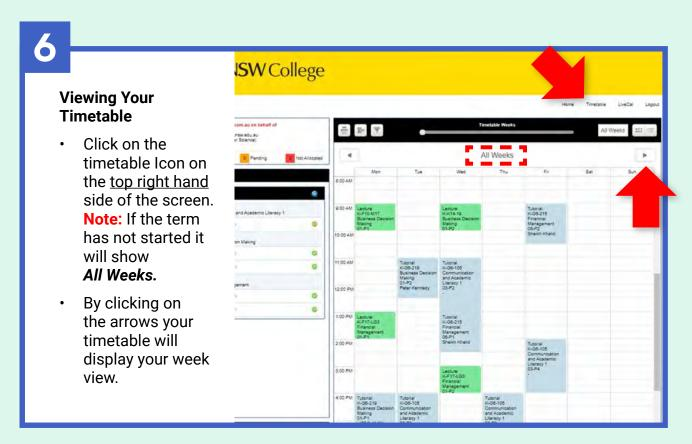


4

You will also receive a pop-up message saying "allocation successful" once you have allocated yourself to a class.



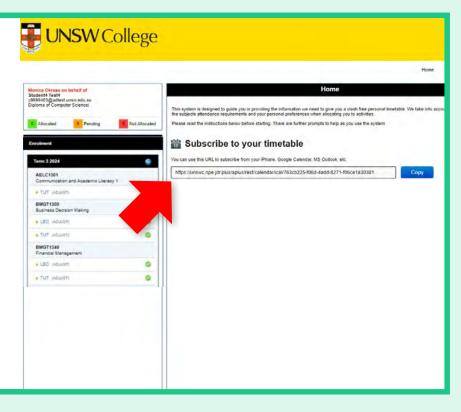




Subscribing to Your Timetable

For convenience, you can sync your timetable to your personal calendar.

Copy the URL on your home screen below.

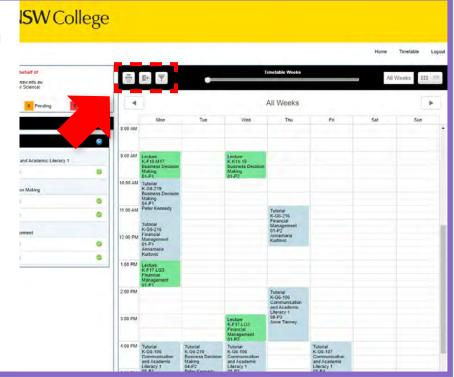


8

Downloading/Printing Your Timetable

There is also the option of downloading and printing your timetable.

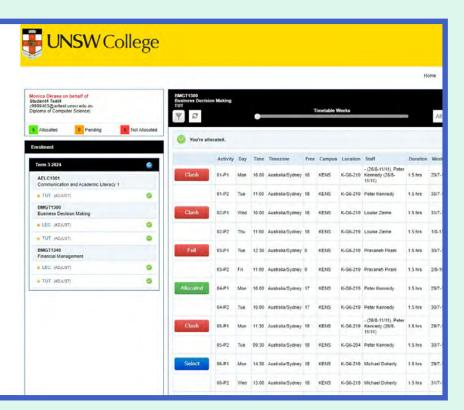
Note: There may be changes to your classes and rooms across the weeks so we recommend that you sync it to your personal calendar to ensure any changes are reflected.



Swapping Classes

If you wish to swap classes, you will need to click on the drop down of the class component you wish to swap.

Note: You will not be able to select any classes that display Full or Clash. The only class you will be able to swap, will have the Select option.



10

Success! You have successfully completed building your timetable.

Need Help?

If you are unable to find a clash free timetable for your first term, please contact:

Diploma:

diplomaenquiry@ unswcollege.edu.au

Pre-Masters Program:

pre-mastersenquiry@unswcollege.edu.au

